## EMC Components

## 3-terminal filters, SMD array

Differential signal line (UHF band terrestrial digital broadcast / DVB-H band compatible) MEA-LE series

# MEA1608LE type



### FEATURES

- LC filter with dual circuit formation differential lines (D+ and D-) for high-density mounting.
- Low profile type with a thickness of 0.5mm.
- O Can reduce radiation noise generated from differential signal lines (LVDS, MIPI, MDDI).
- O Effective as a desensitization countermeasure for digital terrestrial broadcasts (UHF band).
- Operating temperature range: -40 to +85°C

#### APPLICATION

O Noise removal for differential transmission lines (MIPI, etc.) of various mobile devices.

O Application guides: Smart phones/tablets

#### PART NUMBER CONSTRUCTION

MEA	1608	LE	360	Т	A0G
Series name	L×W×T dimensions 1.6×0.8×0.5 mm	Product internal code	Capacitance (pF)	Packaging style	Internal code


#### CHARACTERISTICS SPECIFICATION TABLE

Capacitance	Cutoff frequency	Insertion loss 20dB frequency range	Rated voltage	Rated current	Part No.
(pF)	(MHz)typ.	(MHz)	(V)max.	(mA)max.	
36	180(Sdd)		6.3	50	MEA1608LE360TA0G
22	270(Sdd)		6.3	50	MEA1608LE220TA0G
15	390(Sdd)		6.3	50	MEA1608LE150TA0G
10	550(Sdd)		6.3	50	MEA1608LE100TA0G

Measurement equipment

Measurement item	Product No.	Manufacturer		
Frequency characteristics	N5230C	Keysight Technologies		

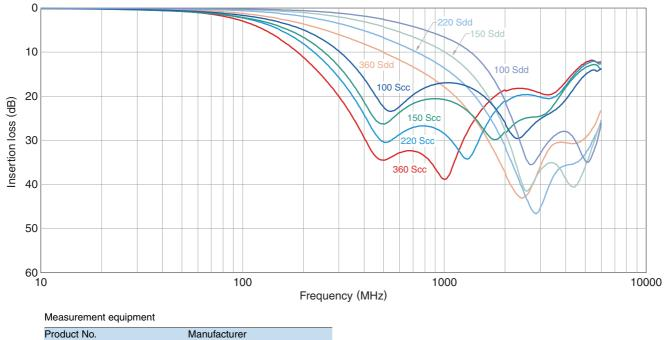
\* Equivalent measurement equipment may be used.



⊗TDK

# MEA1608LE type

#### ■ INSERTION LOSS VS. FREQUENCY CHARACTERISTICS



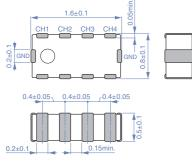
N5230C Keysight Technologies

\* Equivalent measurement equipment may be used.

Please be sure to request delivery specifications that provide further details on the features and specifications of the products for proper and safe use.
(2/4)
Please note that the contents may change without any prior notice due to reasons such as upgrading.
20190207

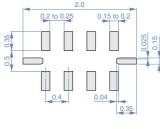
# MEA1608LE type

#### SHAPE & DIMENSIONS



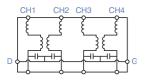
Dimensions in mm

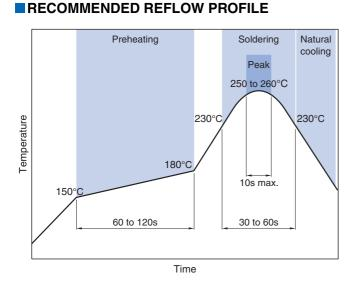
#### RECOMMENDED LAND PATTERN



Dimensions in mm

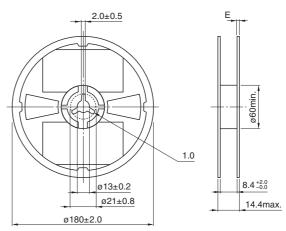
### **CIRCUIT DIAGRAM**





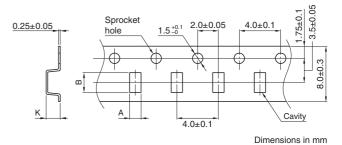
#### PACKAGING STYLE


#### **REEL DIMENSIONS**

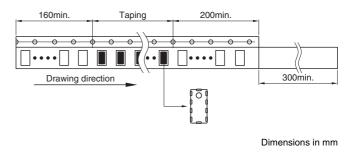


Dimensions in mm

#### **TAPE DIMENSIONS**







#### **PACKAGE QUANTITY**

Package quantity 4,000 pcs/reel

#### TEMPERATURE RANGE, INDIVIDUAL WEIGHT

	Operating	Storage	Individual
	temperature range	temperature range*	weight
-40 to $+85$ °C $-40$ to $+85$ °C $3.5$ m	–40 to +85 °C	–40 to +85 °C	3.5 mg

\* The storage temperature range is for after the assembly.

A Please be sure to request delivery specifications that provide further details on the features and specifications of the products for proper and safe use. Please note that the contents may change without any prior notice due to reasons such as upgrading. (3/4)

## **REMINDERS FOR USING THESE PRODUCTS**

Before using these products, be sure to request the delivery specifications.

# SAFETY REMINDERS

Please pay sufficient attention to the warnings for safe designing when using this products.

### **▲** REMINDERS ○ The storage period is less than 12 months. Be sure to follow the storage conditions (temperature: 5 to 40°C, humidity: 10 to 75% RH or less). If the storage period elapses, the soldering of the terminal electrodes may deteriorate. O Do not use or store in locations where there are conditions such as gas corrosion (salt, acid, alkali, etc.). Before soldering, be sure to preheat components. The preheating temperature should be set so that the temperature difference between the solder temperature and chip temperature does not exceed 150°C. O Soldering corrections after mounting should be within the range of the conditions determined in the specifications. If overheated, a short circuit, performance deterioration, or lifespan shortening may occur. O When embedding a printed circuit board where a chip is mounted to a set, be sure that residual stress is not given to the chip due to the overall distortion of the printed circuit board and partial distortion such as at screw tightening portions. ○ Self heating (temperature increase) occurs when the power is turned ON, so the tolerance should be sufficient for the set thermal design. Carefully lay out the coil for the circuit board design of the non-magnetic shield type. A malfunction may occur due to magnetic interference. ○ Use a wrist band to discharge static electricity in your body through the grounding wire. O Do not expose the products to magnets or magnetic fields. O Do not use for a purpose outside of the contents regulated in the delivery specifications. O The products listed on this catalog are intended for use in general electronic equipment (AV equipment, telecommunications equipment, home appliances, amusement equipment, computer equipment, personal equipment, office equipment, measurement equipment, industrial robots) under a normal operation and use condition. The products are not designed or warranted to meet the requirements of the applications listed below, whose performance and/or quality require a more stringent level of safety or reliability, or whose failure, malfunction or trouble could cause serious damage to society, person or property. If you intend to use the products in the applications listed below or if you have special requirements exceeding the range or conditions set forth in the each catalog, please contact us. (8) Public information-processing equipment (1) Aerospace/aviation equipment (2) Transportation equipment (cars, electric trains, ships, etc.) (9) Military equipment (3) Medical equipment (10) Electric heating apparatus, burning equipment (4) Power-generation control equipment (11) Disaster prevention/crime prevention equipment (12) Safety equipment (5) Atomic energy-related equipment (6) Seabed equipment (13) Other applications that are not considered general-purpose (7) Transportation control equipment applications When designing your equipment even for general-purpose applications, you are kindly requested to take into consideration securing protection circuit/device or providing backup circuits in your equipment.

Please be sure to request delivery specifications that provide further details on the features and specifications of the products for proper and safe use. (4/4)
Please note that the contents may change without any prior notice due to reasons such as upgrading.