

Rev. V4

#### **Features**

- LO 2 to 18 GHz
- RF 2 to 18 GHz
- IF 0 to 1000 MHz
- LO Drive: +7 dBm (Nominal)
- DC Coupled I-Port
- Wide Bandwidth





#### **Description**

The M85 is a double balanced mixer, designed for use in military, commercial and test equipment applications. The design utilizes Schottky ring quad diodes and broadband soft dielectric and ferrite baluns to attain excellent performance. This mixer can also be used as a phase detector and/or bi-phase modulator since the IF port is DC coupled to the diodes. The use of high temperature solder and welded assembly processes used internally makes it ideal for use in manual, semi-automated assembly. Environmental screening available to MIL-STD-883, MIL-STD-202, or MIL-DTL-28837, consult factory.

## **Ordering Information**

Part Number	Package		
M85	Minpac		
M85C	SMA Connectorized		

## Electrical Specifications: $Z_0 = 50 \Omega$ Lo = +7 dBm (Downconverter application only)

				Guaranteed	
Parameter	Test Conditions		Тур.	+25°C	-54° to +85°C
SSB Conversion Loss & SSB Noise Figure (max.)	fR = 4 to 14 GHz, fL = 3 to 15 GHz, fI = 0 to 1 GHz fR = 2 to 3 GHz, fL = 2 to 3 GHz, fI = 0 to 1 GHz fR = 3 to 18 GHz, fL = 3 to 18 GHz, fI = 0 to 1 GHz	dB	7.0 10.0 8.5	9.0 11.0 10.5	9.5 11.5 11.0
Isolation, L to R (min.)	fL = 2 to 18 GHz	dB	35	22	20
Isolation, L to I (min.)	fL = 2 to 18 GHz	dB	20	15	13
Isolation, R to I (min.)	fL = 2 to 18 GHz	dB	20	_	_
1 dB Conversion Comp.	fL = +7 dBm	dBm	+1	_	_
Input IP3	fR1 = 5.00 GHz @ -10 dBm, fR2 = 5.01 GHz @ -10 dBm, fL = 5.50 GHz @ +7 dBm	dBm	+10		_
	fR1 = 15.00 GHz @ -10 dBm, fR2 = 15.01 GHz @ -10 dBm, fL = 14.50 GHz @ +7 dBm		+10		

1



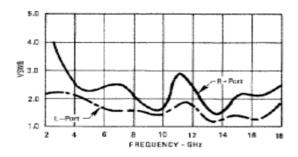
Rev. V4

## **Absolute Maximum Ratings**

Parameter	Absolute Maximum		
Operating Temperature	-54°C to +100°C		
Storage Temperature	-65°C to +100°C		
Peak Input Power	+23 dBm @ +25°C +20 dBm @ +100°C		
Peak Input Current	100 mA DC		

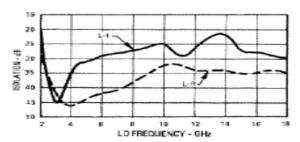
## **Typical Performance Curves**

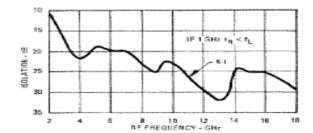
#### **VSWR**



## 4.0 2.0 1.0 0.0 0 200 400 800 800 1000 1290 1400 1800 1800 2008 IF FREQUENCY - MHz

#### Isolation



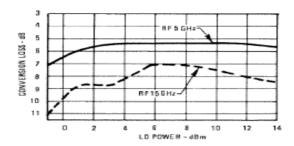




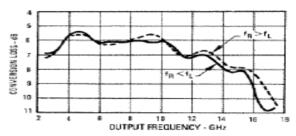
Rev. V4

## **Typical Performance Curves**

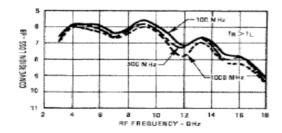
#### Conversion Loss vs LO Power Level



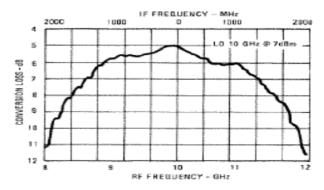
#### Up Conversion Loss



#### Conversion Loss

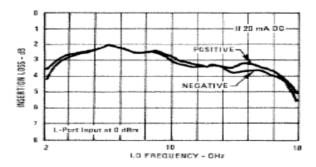


#### I Port Bandwidth

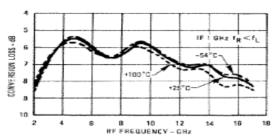


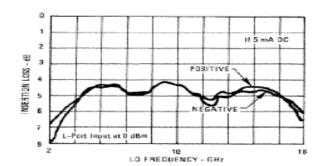
# 

#### Insertion Loss with DC Driven I-Port



#### Conversion Loss over Temperature

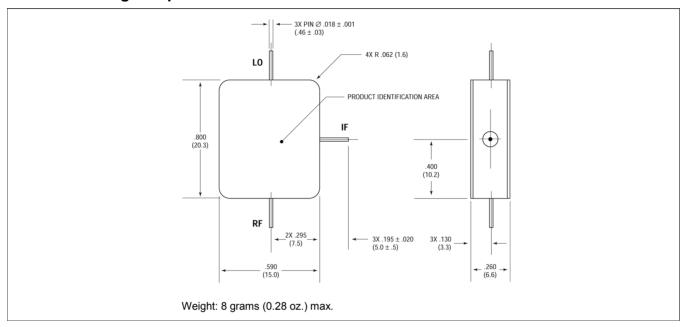




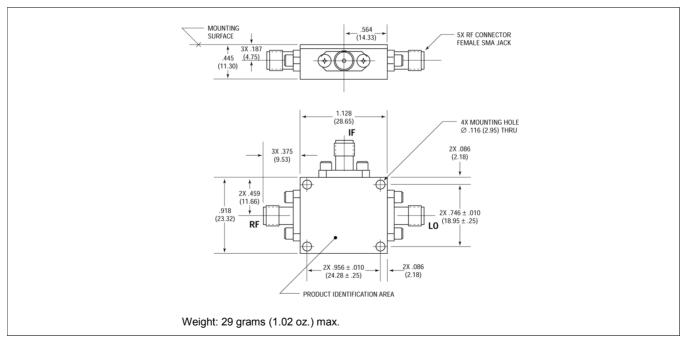


Rev. V4

## Outline Drawing: Minpac\*



## Outline Drawing: SMA Connectorized\*



\* Dimensions are inches (millimeters) ±0.015 (0.38) unless otherwise specified.

# M85 / M85C



#### **Double-Balanced Mixer**

Rev. V4

#### M/A-COM Technology Solutions Inc. All rights reserved.

Information in this document is provided in connection with M/A-COM Technology Solutions Inc ("MACOM") products. These materials are provided by MACOM as a service to its customers and may be used for informational purposes only. Except as provided in MACOM's Terms and Conditions of Sale for such products or in any separate agreement related to this document, MACOM assumes no liability whatsoever. MACOM assumes no responsibility for errors or omissions in these materials. MACOM may make changes to specifications and product descriptions at any time, without notice. MACOM makes no commitment to update the information and shall have no responsibility whatsoever for conflicts or incompatibilities arising from future changes to its specifications and product descriptions. No license, express or implied, by estoppels or otherwise, to any intellectual property rights is granted by this document.

THESE MATERIALS ARE PROVIDED "AS IS" WITHOUT WARRANTY OF ANY KIND, EITHER EXPRESS OR IMPLIED, RELATING TO SALE AND/OR USE OF MACOM PRODUCTS INCLUDING LIABILITY OR WARRANTIES RELATING TO FITNESS FOR A PARTICULAR PURPOSE, CONSEQUENTIAL OR INCIDENTAL DAMAGES, MERCHANTABILITY, OR INFRINGEMENT OF ANY PATENT, COPYRIGHT OR OTHER INTELLECTUAL PROPERTY RIGHT. MACOM FURTHER DOES NOT WARRANT THE ACCURACY OR COMPLETENESS OF THE INFORMATION, TEXT, GRAPHICS OR OTHER ITEMS CONTAINED WITHIN THESE MATERIALS. MACOM SHALL NOT BE LIABLE FOR ANY SPECIAL, INDIRECT, INCIDENTAL, OR CONSEQUENTIAL DAMAGES, INCLUDING WITHOUT LIMITATION, LOST REVENUES OR LOST PROFITS, WHICH MAY RESULT FROM THE USE OF THESE MATERIALS.

MACOM products are not intended for use in medical, lifesaving or life sustaining applications. MACOM customers using or selling MACOM products for use in such applications do so at their own risk and agree to fully indemnify MACOM for any damages resulting from such improper use or sale.