
HIGH-SPEED EDGE CARD SYSTEMS

0.60 mm, 0.80 mm and 1.00 mm PITCH



FEATURES & BENEFITS

- 56 Gbps PAM4 performance
- PCI Express® 3.0, 4.0 and 5.0
- Edge Rate® contacts optimized for signal integrity performance and cycle life
- Up to 200 positions available
- Vertical, right-angle, edge mount, pass-through orientations
- Power/signal combo, press-fit tails, rugged weld tabs, locks and latches
- Mating cable assemblies available







Rugged tucked beam technology (HTEC8)



Differential pair for increased speed (HSEC8-DP)



Custom designs allow for misalignment in the X-Y axes (HSEC1)

KEY SPECIFICATIONS

SERIES	PITCH	TOTAL POSITIONS	INSULATOR MATERIAL	CONTACT MATERIAL	OPERATING TEMP RANGE	CURRENT RATING	VOLTAGE RATING	LEAD-FREE SOLDERABLE
HSEC6	0.60 mm	56-168	Black LCP	Copper Alloy	-55 °C to +125 °C	0.8 A (12 pins)	300 VAC	Yes
HTEC8	0.80 mm	40-200	Black LCP	Copper Alloy	-55 °C to +125 °C	3.0 A (2 pins)	215 VAC	Yes
HSEC8	0.80 mm	18-200	Black LCP	BeCu	-55 °C to +125 °C	2.8 A (2 pins)	240 VAC	Yes
HSEC1	1.00 mm	20-140	Black LCP	Phosphor Bronze	-55 °C to +125 °C	2.2 A (2 pins)	215 VAC	Yes







(0.80 mm) .0315" PITCH • VERTICAL EDGE CARD SOCKET

HSEC8

POSITIONS PER ROW

CARD THICKNESS

PLATING OPTION

OTHER OPTIONS

-K

= Polyimide Pick & Place Pad

-BL

= Board Locks; -01 card only (Weld tab standard)

L = Latching Option; -01 card only (13, 25, 37, 49 only) (Weld tab standard)

-L2 = ECDP Latching; -01 card only (09, 13, 25, 49 only) (For use with ECDP) (Weld tab standard)

> -WT = Weld tab

> > -TR

= Tape & Reel (09 - 70 only)

-FR

= Full Reel Tape & Reel (must order max. quantities per reel; contact Samtec for quantity breaks) (09-70 only)

09, 10, 13, 20, 25, 30, 37, 40,

49, 50, 60, 70, 80, 100

(13, 25, 49 only available with -L or -L2 option; 09 only available with -L2 option; 37 only available with -L option)

-01 = (1.60 mm) .062" thick card

-03

= (2.36 mm) .093" thick card

-L

= 10 µ" (0.25 µm) Gold on contact area. Matte Tin on tail

= 30 µ" (0.76 µm) Gold on contact area, Matte Tin on tail

Cable Mates: **ECDP**

HSEC8-DV

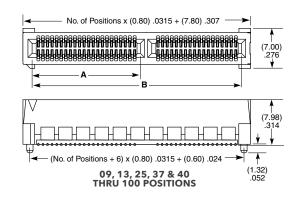
Card Mates:

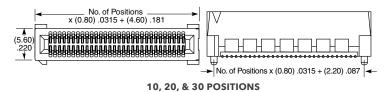
HSC8

(1.60 mm) .062" card

(2.36 mm) .093" card







CABLE

ECDP-04

ECDP-08

ECDP-16 ECDP-32 CONNECTOR

HSEC8-109-L2

HSEC8-113-L2

HSEC8-125-L2

HSEC8-149-L2

OTHER SOLUTIONS

For complete edge card system with cards and sockets. visit samtec.com?RU8.

> For a card to mate with an HSEC8 socket, visit samte.com?HSC8



Note: Some sizes, styles and options are non-standard, non-returnable.

POSITIONS PER ROW	A	В
09*†	(4.50) .177	(11.80) .465
13*†	(6.10) .240	(15.00) .591
25*†	(6.10) .240	(24.60) .969
37†	(18.10) .713	(34.20) 1.346
40	(18.90) .744	(36.60) 1.441
49*†	(22.90) .902	(43.80) 1.724
50	(22.90) .902	(44.60) 1.756
60	(26.90) 1.059	(52.60) 2.071
70†	(26.90) 1.059	(60.60) 2.386
80†	(26.90) 1.059	(68.60) 2.701
100†	(26.90) 1.059	(84.60) 3.331

Positions where no dimensions are given do not have keying feature.

- * Mates with ECDP Series
- † Available with -01 Card Only

View complete specifications at: samtec.com?HSEC8-DV