



Smart Technology. Delivered.

Patent Pending CLS69273

STANDARD CEILING MOUNT



Twist & Lock Ceiling Mount:HKIT-CMx-003

OPTIONAL CEILING MOUNTS



Above Ceiling Mount:HKIT-CMx-001



Hard Ceiling Mount: HKIT-CMx-002



Above Ceiling Mount - Foam Standoff w/Adhesive: HKIT-CMx-004

Americas: +1.847 839.6925

IAS-Americas East Sales@lair dtech.com

Europe: +44.1628.858941 IAS-EUSales@lairdtech.com Asia: +86.21.5855.0827.127 IAS-AsiaSales@lairdtech.com

www.lairdtech.com

698-960 MHz/1695-2700 MHz Low Profile Ceiling Mount Antenna

MULTI-BAND CEILING MOUNTED OMNIDIRECTIONAL ANTENNA

The CLS69273 is an indoor wideband omnidirectional low profile ceiling mount antenna. It is designed to provide pattern coverage that is optimized for indoor coverage requirements at 698-960 MHz, and 1695-2700 MHz for the GSM, DCS, UMTS, and LTE/WiMAX frequency bands. The antenna features a pattern that has been specifically shaped to provide optimal performance from a ceiling mount location. The pattern is also very uniform and symmetrical, providing system integrators with the ability to precisely determine cell size.

FEATURES **✓** RoHS

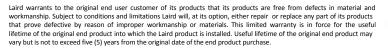
- Low profile aesthetically neutral housing
- Mounts directly and easily to ceiling tile
- Performance optimized using Laird proprietary RF optimization tools
- Excellent flame rating

MARKETS / APPLICATIONS

- Small Cells
- iDAS
- Meeting rooms
- Libraries
- Offices
- · Retail malls
- Hotels
- Bus terminals & train stations
- Museums
- Other in-building areas

PARAMETERS				SPECIFIC	CATIONS			
Frequency Bands, MHz	698-806	824-894	880-960	1695-1880	1850-1990 1	910-2170 2	300-2500	2500-2700
Peak Gain, dBi (Typ)	2.7	2.6	3.5	5.4	6.4	6.5	6.2	6.8
Peak Gain, dBi (Max)	3.0	3.0	4.1	5.6	7.0	7.0	6.7	7.3
VSWR, Typ	<1.6:1	<1.5:1	<1.8:1	<1.7:1	<1.7:1	<1.7:1	<1.5:1	<1.3:1
VSWR, Max	<2.0:1	<2.0:1	<2.0:1	<2.0:1	<2.0:1	<2.0:1	<2.0:1	<2.0:1
Nominal Impedance				50Ω				
Polarization	Vertical							
Max Power (Ambient 25	°C)		5	0 Watts				
Azimuth Beamwidth	Omnidirectional							
Antenna Dimension (Dia x	Ht)		250 x 47.5	mm (9.84" x	1.87")			
Weight			Approx. C	.45 kg (0.99	lbs)			
Operating Temperature			-30 ⁰	C to +70 ⁰ C				
Storage Temperature			-40 ⁰	C to +85 ⁰ C				
Radome			PC ,	/ ABS, White				
Mounting		Ceiling	g mount (d	rywall or tile	flush moun	t)		
Flammability Rating (Radome) UL94			1 V-0 Rating					
Material Substance Con	npliance			RoHS				

PART NUMBER	CABLE LENGTH	CONNECTOR	
CLS69273-30NF	30 cm (12")	Type N- female	
CLS69273-B30NF	30 cm (12")	Type N-female	





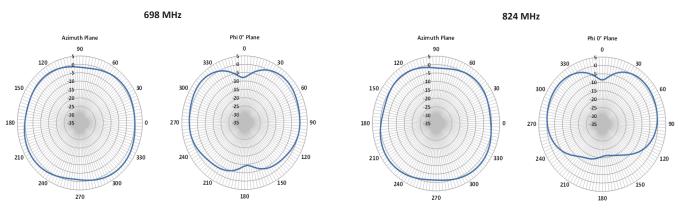


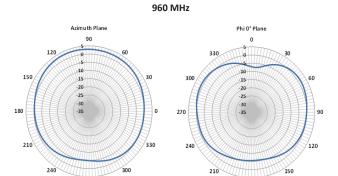


Smart Technology. Delivered.

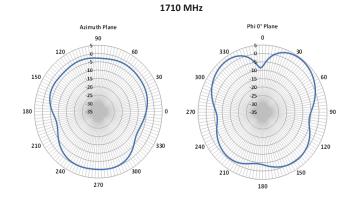
698-960 MHz/1695-2700 MHz Low Profile Ceiling Mount Antenna

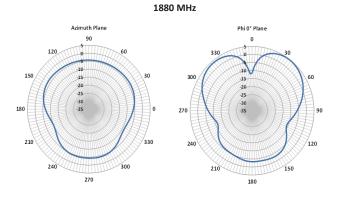
PATTERNS

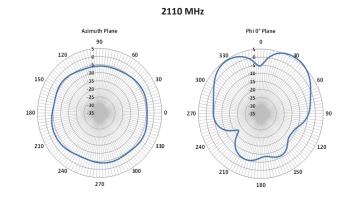




180











698-960 MHz/1695-2700 MHz **Low Profile Ceiling Mount Antenna**

