### UVM002A-0401U1-RM1

#### Precaution

This product, UVC LED assembly, emits deep ultraviolet light.

Do not irradiate the body directly because UVC has a strong influence on cells.

Do not look directly at light. / Avoid direct exposure to skin.

Please be careful of handling of UVC and conduct the driving confirmation based on your judgment.

CITIZEN ELECTRONICS CO., LTD. shall not be liable for any personal or property damage due to deep ultraviolet light.





#### UV LED

High intensity ultraviolet light Eye and skin hazard -avoid exposure to eyes/skin Do not look directly at light -use eye protection Use warning labels on systems containing UV LED

#### Ref\_CE-0866P-202203

#### 1/13

1. Scope of Application

This datasheet is applied to UVM002A-0401U1-RM1.



**DATA SHEET** 

2. Part code

$$\frac{\text{UVM 002A}}{{}_{[1]}} - \underbrace{\begin{array}{ccc} 04 & 01 & U1 & - & \text{RM1} \\ \hline {}_{[2]} & \hline {}_{[3]} & \hline {}_{[4]} & - & \hline {}_{[5]} \end{array}}_{[5]}$$

- [1] Product name
- [2] Die count in series 4
- [3] Die count in parallel 1
- [4] UVC package U1
- [5] Luminous Intensity Distribution Reflector middle 1 %1 
  % 1 As for irradiation range, please refer to Effective Irradiation Range of 4. Performance (2)

#### ■ Features ■

· Purpose : disinfection

LED: UVC LED Peak wavelength 260~270nm ※2

※2 Wavelength range of LED to be mounted should be the specification value of the LED manufacturer at Tc=25℃ 500mA

Outline Drawing: 200×30×40.3mm

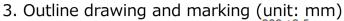
• Structure: High-heat dissipation structure on aluminum base

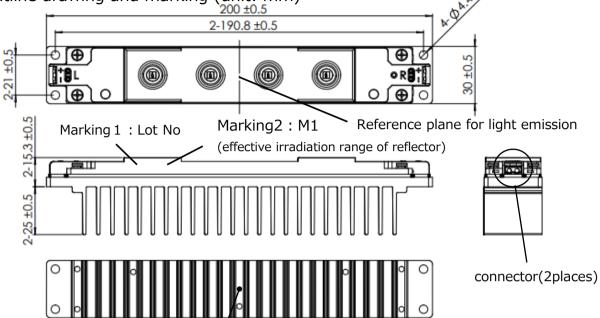
· Compliant with RoHS2.0 Directive and halogen free

| △5            |                |      |                   |          |
|---------------|----------------|------|-------------------|----------|
| △4            |                |      |                   |          |
| △3            |                |      |                   |          |
| △2            |                |      |                   |          |
| $\triangle 1$ |                |      |                   |          |
| Mark          | Number of mark | Date | Details of change | Drawn by |

Ref\_CE-0866P-202203

2/13





Case temperature (Tc) point (center of back of heat sink)

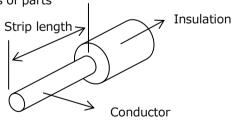
Details of connector Manufacturer: WAGO

Model no.: 2060-452/998-404

#### Recommended cable

| interface cable     |                 |                            |  |
|---------------------|-----------------|----------------------------|--|
|                     | ① Stranded wire | $0.2\sim 0.75 \text{mm}^2$ |  |
| Cable type          | ② Single wire   | Ф0.5~Ф1.0mm                |  |
|                     | ③ AWG wire      | 24-18                      |  |
| Strip length        | 7 to 9mm        |                            |  |
| Dimension of sheath | Ф1.8 mm or less |                            |  |





Pealing of a bad cable

Pealing of Diagona

Presence of a deep diagona

Pealing of sheath
Diagonal cut of sheath

Presence of a deep diagonal cut Presence of a cut made with an extremely sharp edge

Presence of burrs caused by cutting

Bent conductor

| △5            |                |      |                   |          |
|---------------|----------------|------|-------------------|----------|
| △4            |                |      |                   |          |
| △3            |                |      |                   |          |
| △2            |                |      |                   |          |
| $\triangle 1$ |                |      |                   |          |
| Mark          | Number of mark | Date | Details of change | Drawn by |

Ref\_CE-0866P-202203

3/13

#### 4. Performance

(1) Absolute Maximum Rating

| 17 to orace i laxiii latii i katii g              |          |                      |               |    |  |
|---|----------|----------------------|---------------|----|--|
| Parameter   | Symbol   | Maximum Rating Value | Unit          |    |  |
| Input Power                                       | Pi       | 9.0                  | W             | *1 |  |
| Forward Current                                   | $I_{F}$  | 300                  | mA            | *1 |  |
| Reverse Voltage                                   | $V_R$    | -5                   | V             |    |  |
| Operating Temperature Range (Ambient temperature) | $T_{op}$ | -10 ~ +45            | ${\mathbb C}$ |    |  |
| Storage Temperature Range                         | $T_{st}$ | -25 ~ +75            | $^{\circ}$    |    |  |
| Case temperature                                  | Tc       | 70                   | ပ             | *2 |  |
| Tightening Torque                                 | -        | 0.6                  | N∙m           |    |  |

<sup>\*1</sup> Input power, forward current and case temperatures are values for use within the range of the derating curve described in this data sheet.

(2) UVC LED Assembly Characteristics (Electrical and physical characteristics) Tc=25℃ 

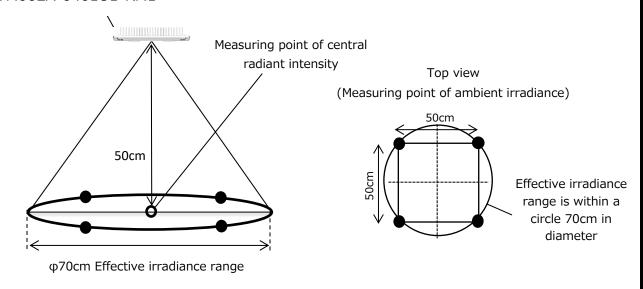
※1 

※2

| Parameter                    | Symbol  | Condition   | MIN   | TYP     | MAX  | Unit               |
|------------------------------|---------|-------------|-------|---------|------|--------------------|
| Forward Voltage              | $V_{F}$ | $I_F=250mA$ | 18.3  | -       | 30.1 | V                  |
| Central radiant intensity %3 | -       | $I_F=250mA$ | 0.013 | (0.018) | -    | mW/cm <sup>2</sup> |
| Ambient irradiance %4        | -       | $I_F=250mA$ | 0.008 | (0.011) | -    | mW/cm <sup>2</sup> |

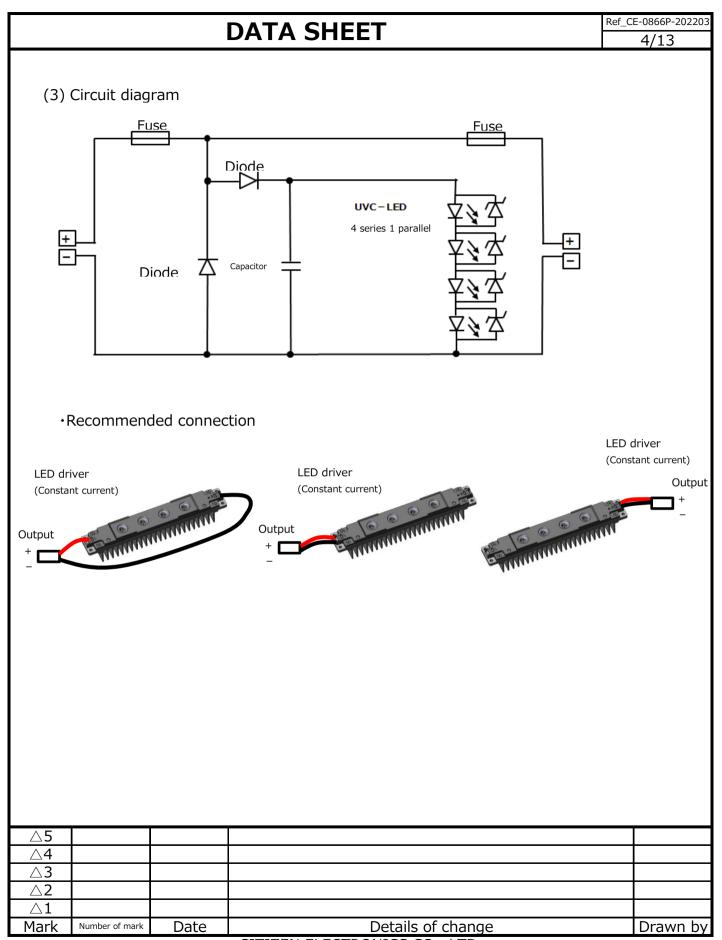
- %1 The measurement distance is 50 cm. (Distance from UVC LED to the light receiving part of the measuring instrumen)
- %2 Measurement tolerances: Forward Voltage ±3%, Illuminance ±10%
- \*3 \*4 For Central radiant intensity and ambient irradiance, please refer to below figures

#### UVM002A-0401U1-RM1



| △5            |                |      |                   |          |
|---------------|----------------|------|-------------------|----------|
| △4            |                |      |                   |          |
| △3            |                |      |                   |          |
| △2            |                |      |                   |          |
| $\triangle 1$ |                |      |                   |          |
| Mark          | Number of mark | Date | Details of change | Drawn by |

<sup>\*2</sup> As for measurement point of case temperature, refer to 3. Outline drawing

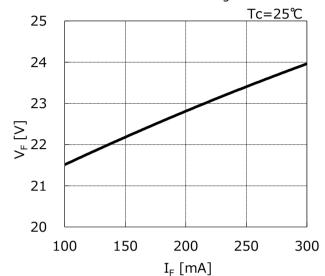


Ref\_CE-0866P-202203

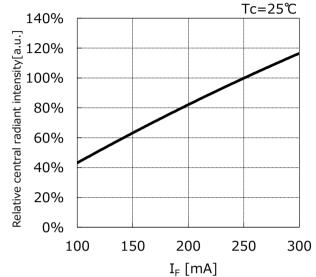
5/13

#### 5. Various Characteristics

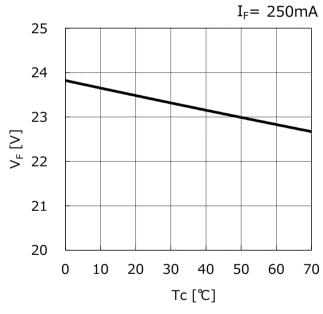
◆Forward Current - Forward Voltage Characteristics



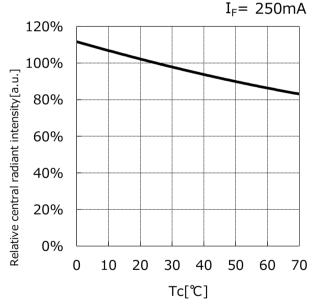
◆Forward Current – Relative Central radiant intensity Characteristics



◆Tc Temperature – Forward Voltage Characteristics



◆Tc Temperature – RelativeCentral radiant intensity

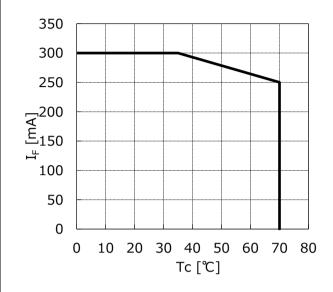


| △5            |                |      |                   |          |
|---------------|----------------|------|-------------------|----------|
| △4            |                |      |                   |          |
| △3            |                |      |                   |          |
| △2            |                |      |                   |          |
| $\triangle 1$ |                |      |                   |          |
| Mark          | Number of mark | Date | Details of change | Drawn by |


Ref\_CE-0866P-202203

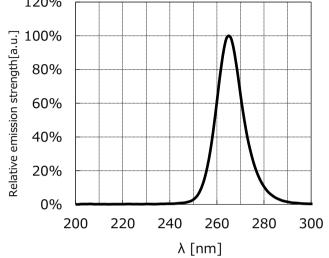
6/13

◆Tc Temperature – Forward Current Rating



**♦**Emission spectrum





| △5            |                |      |                   |          |
|---------------|----------------|------|-------------------|----------|
| △4            |                |      |                   |          |
| △3            |                |      |                   |          |
| △2            |                |      |                   |          |
| $\triangle 1$ |                |      |                   |          |
| Mark          | Number of mark | Date | Details of change | Drawn by |

### 7/13

### **DATA SHEET**

#### 6. Reliability

(1) Reference material (Items of reliability test of UVM003A. Please refer to Note below)

| Test item  | Test conditions   | Test hours |
|--|---|------------|
| ①Continuous Operation                                    | I <sub>F</sub> =500mA(250mA/LED) Ta=25℃ Tc=35℃                          | 500 hours  |
| ②High Temperature and<br>High Humidity Operation Test    | I <sub>F</sub> =500mA(250mA/LED) Ta=45℃ Tc=55℃<br>95%                   | 500 hours  |
| ③Low Temperature<br>Storage Test                         | Ta=-25℃   | 500 hours  |
| <ul><li>④High Temperature</li><li>Storage Test</li></ul> | Ta=75℃  | 500 hours  |
| ⑤High Temperature and<br>High Humidity Storage Test      | Ta=45℃ 95%  | 500 hours  |
| ®Temperature Cycle Test                                  | Ta=-25 $^{\circ}$ C(30min) $^{\circ}$ 75 $^{\circ}$ C(30min) one cycles | 100 cycles |
| ⑦Withstand Voltage Test                                  | AC500V is applied between heat sink and connector                       | 1 minute   |

Note) UVM002A(4 lighting)uses the data of reliability test of UVM003A (6 lighting, with equivalent IF/LED).

Ta means ambient temperature

(2) Judgment Criteria of Failure for Reliability Test  $(1)\sim6$ )

(Ta=25°C)

| Measuring Item  | Symbol             | Measuring Condition    | Judgement Criteria for Failure |
|-----------------|--------------------|------------------------|--------------------------------|
| Forward Voltage | $V_{F}$            | $I_F$ = 250mA          | >U × 1.1                       |
| Irradiance      | mW/cm <sup>2</sup> | I <sub>F</sub> = 250mA | <s 0.50<="" td="" ×=""></s>    |

U: means the upper limit of the specified characteristics. S: means the initial value. Note) Measurement shall be taken between 2 hours and 48 hours, having returned the test pieces to the normal ambient conditions after the completion of each test.

- (3) Judgment Criteria of Failure for Reliability Test (3)
  - · No dielectric breakdown should occur when voltage is applied
  - · No dielectric breakdown or damage to the appearance of substrate or housing should occur

| △5            |                |      |                   |          |
|---------------|----------------|------|-------------------|----------|
| △4            |                |      |                   |          |
| ∆3            |                |      |                   |          |
| △2            |                |      |                   |          |
| $\triangle$ 1 |                |      |                   |          |
| Mark          | Number of mark | Date | Details of change | Drawn by |

Ref\_CE-0866P-202203

8/13

Drawn by

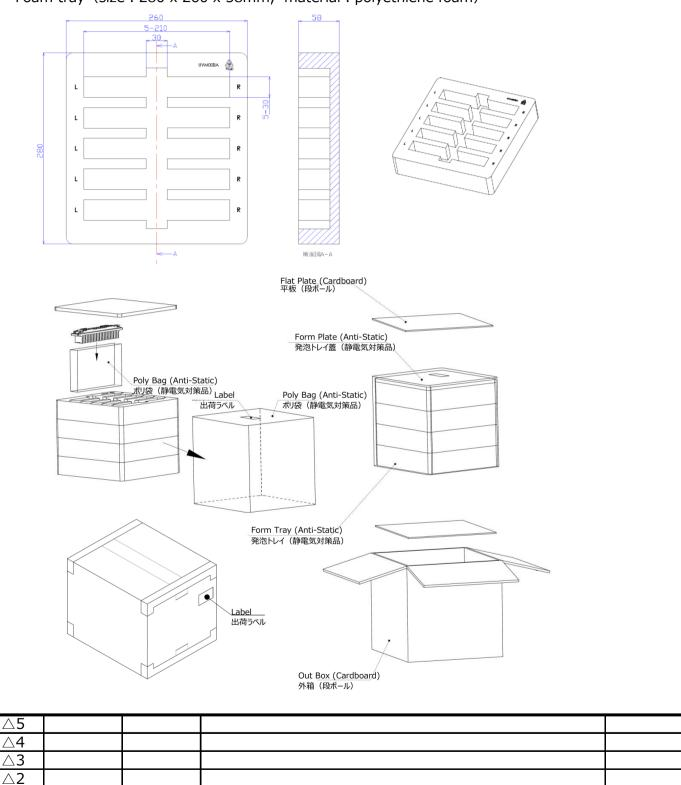
### 7. Packing specifications

 $\triangle \mathbf{1}$ Mark

Number of mark

Date

Stack four trays with five products each and place one tray withtout products on the top (Minimum packing quantity is 20 pieces)
Foam tray (size: 280 x 260 x 58mm, material: polyethlene foam)



Details of change

9/13

#### 8. Precautions

- (1) Handling precautions
  - This product is a product that emits deep ultraviolet rays (UVC).
     UVC has a strong influence on cells, so direct exposure to the body is dangerous.
  - JISZ8812 defines the allowable amount of ultraviolet rays, which is 4.6 mJ / cm<sup>2</sup> (8 hours a day) for 260 nm and 3mJ / cm<sup>2</sup> (8 hours a day) for 270 nm.

Do not look at UVC lighting directly because there is a risk of eye pain or visual impairment.

Irradiating the skin directly with UVC light may cause skin irritation.

Please take measures such as using protective glasses or gloves to prevent direct exposure of ultraviolet rays to the human body.

Also, pay attention not only to the direct light itself but also to reflected light.

- Ultraviolet rays are also irradiated outside the effective irradiance range described in 4. Performance.
- Ultraviolet rays deteriorate wallpaper or resin products, etc. Also, if you irradiate at a short distance, the color of such may change rapidly. Please be careful regarding deterioration and discoloration of the object exposed to light.
- Plants are sensitive to UV light. Depending on the type of plant, the leaves may wilt or die.
- · We are not liable for any personal or property damage caused to you or a third party due to UV exposure.
- Please do not touch the glass area because it is an optical product and such contact impacts
  on the function, performance and reliability of the product.
   Do not touch the glass area or its surroundings during or immediately after irradiation as they may be hot.
- Please do not apply stress to the product by swinging or pulling the lead.
- Do not add excessive shock by a dropping and so on. It may cause a malfunction or an unexpected accident.
- · Covering or sealing the product may cause heat to build up inside and it may cause a fire or malfunction.
- · Disassembling or modifying the product may cause a part to drop off, fire, electric shock, or injury.
- If you connect or disconnect the power supply line or operate the product with wet hands, you may receive an electric shock.
- If you notice a strange odor or smoke, cease operation it immediately. It may cause a fire or electric shock.
- $\bullet\,$  Do not use for any purpose other than sterilization.

| △5            |                |      |                   |          |
|---------------|----------------|------|-------------------|----------|
| △4            |                |      |                   |          |
| ∆3            |                |      |                   |          |
| △2            |                |      |                   |          |
| $\triangle 1$ |                |      |                   |          |
| Mark          | Number of mark | Date | Details of change | Drawn by |

Ref\_CE-0866P-202203

10/13

#### (2) Precautions for fixing the product

- We recommend fixing UVC LED Assbembly by using M4 screws.
   Please attach the UVC LED Assembly by temporarily tightening screws and then conducting final tightening of the screws to prevent the application of an excessive stress or strain on the UVC LED Assembly.
- When using the product while it is adhered to something or while connected to another component
  constituting one body, make sure to confirm that the quality of the product is not affected by way
  of an appropriate method.

#### (3) Countermeasure against static electricity

- Handling of this product requires countermeasures against static electricity because it is
  a semiconductor product. Please take adequate measures to prevent any static electricity
  being produced such as by wearing of a wristband or antistatic gloves.
- Every manufacturing facility concerned with the product (plant, equipment, machine, carrier machine and conveyance unit) should be grounded to prevent the product from being electric-charged.
- After assembling the UVC LED assembly into your final product(s), it is recommended to check whether the assembled UVC LED assembly have been damaged by static electricity (electrical leak phenomenon) or not.

#### (4) LED driving conditions

- It is recommended to drive the UVC LED assembly by using constant current.
- Please ensure no excessive current, excessive voltage or excessive reverse voltage electrical transients is applied to the UVC LED assembly when turning ON or OFF the UVC LED assembly.
- Ensure the power supply system of this product is separate from lighting equipment and other equipment.

| △5            |                |      |                   |          |
|---------------|----------------|------|-------------------|----------|
| △4            |                |      |                   |          |
| △3            |                |      |                   |          |
| △2            |                |      |                   |          |
| $\triangle 1$ |                |      |                   |          |
| Mark          | Number of mark | Date | Details of change | Drawn by |

Ref\_CE-0866P-202203

11/13

- (5) Operating environment and storage
  - This product is not designed for usage under the following conditions.

If the product is used or may be used in the following environments, you must take appropriate measures and evaluate the effect before use.

Places where the product is or may:

- $\cdot$  be directly or indirectly wet with rain or splash
- · be damaged by sea breeze or salt
- be exposed to corrosive gas (such as Cl<sub>2</sub>, H<sub>2</sub>S, NH<sub>3</sub>, SOx, NOx, etc.)
- · be exposed to dust, fluid or oil
- Do not use or store the product under conditions where chlorine, sulfur, acid or alkaline gas, or salt which is compressed or condensed is present, or where factors that generate corrosion exist.
- Please store the product at ambient temperature between 5 to 40℃ and at RH between 20 to 70%. Please keep the product away from direct sunlight and dust.

| △5            |                |      |                   |          |
|---------------|----------------|------|-------------------|----------|
| △4            |                |      |                   |          |
| △3            |                |      |                   |          |
| △2            |                |      |                   |          |
| $\triangle 1$ |                |      |                   |          |
| Mark          | Number of mark | Date | Details of change | Drawn by |

Ref\_CE-0866P-202203

12/13

#### 9. Other precautions

- Warranty period is half a year from the day we delivered the product (under the storage conditions we specify.)
- We guarantee the delivered products themselves within the reliability test result items and the conditions. In cases where the product is used in situations outside the conditions described in this delivery specification and such causes an accident or damage, we will not be held liable.
- The absolute maximum ratings of this product are also applied when assembling the product in the actual device. Please confirm service life and quality of the product in the assembled device and in practical use at your company. Also, please sufficiently verify conformance to the standards such as safety and reliability and assurance of performance of the final product on your own responsibility.
- If any defect is found during the warranty period, do not disassemble or dismantle the product but contact our sales window to follow its instruction.
- If a defective product is found, we will take measures with mutual consultation, but if it is clear that the defective product should be attributed to CE, we will deliver a replacement product in principle.
- · Our warranty does not cover situations where this product undergoes secondary fabrication such as change in shape.
- · Do not reverse-engineer the product including disassembling or analysis without our approval.
- This product is intended to be used for general electronic equipment such as general lighting,
  home appliances, and information-communication equipment. It is not desinged or manufactured
  to be used for special application (eg. automobiles, trains, ships, airplanes, spaceships, submarine
  repeaters, atomic energy control systems, combustion equipment, life-support systems, safety devices).
   We will not guarantee any application suitability for goods like those described above that require
  special quality and reliability.

In cases where the product is used in specail applications and it causes an extensive property damage, threatens human life or damages the human body, we will not be held liable.

- We will not be liabile for any disadvantage, damage or cause of legal action, or any other damage or loss that arise from the use or nonuse of technical information or data of this specification.
- When desinging as a set where safety is important, make sure to consider the impact that a malfunction
  of a single product has on the whole set, and ensure safety with a fail-safe design such as using a
  protection circuit or a protection device.

| △5            |                |      |                   |          |
|---------------|----------------|------|-------------------|----------|
| △4            |                |      |                   |          |
| ∆3            |                |      |                   |          |
| △2            |                |      |                   |          |
| $\triangle$ 1 |                |      |                   |          |
| Mark          | Number of mark | Date | Details of change | Drawn by |

· This technical information and data is provided for users as is, and Citizen Electronics Co., Ltd. does not guarantee that it is free from errors or defect in technical information and data, or this technical information and data conform to special applications, or this technical information and data does not infringe any rights of the user or third parties other than the user, or any other contents thereof.

- · Citizen Electronics Co., Ltd. reserves a right to modify technical information and data without notice.
- · Customers in Japan are requested to ensure compliance with domestic laws and regulations such as the Foreign Exchange Law when exporting this product, and as for customers in countries or areas outside of Japan, please ensure compliance with the applicable laws and regulations of the location, and take appropriate action(s) such as obtaining an export license.
- · Please do not use or supply this product for any weapons of mass destruction (WMD) or for any other military purposes.
- This data sheet constitutes the entire agreement between Citizen Electronics and your company as to the matters regarding the product, and any prior agreement that was made before the receipt of the data sheet and that is not specified in the data sheet will cease to have effect.
- · The contents of this document are not guaranteed because the specification and appearance of the product may change without notice for improvement. Please exchange formal specifications with us prior to use for mass production.

Information in this document (text, photos or images) is subject to copyright and is protected by law. It is prohibited by law to reproduce or reprint the information without approval of Citizen Electronics except for "reproduction for private use" or for "quotes."



# WARNING

High intensity ultraviolet light Eye and skin hazard -avoid exposure to eyes/skin Do not look directly at light -use eye protection Use warning labels on systems containing UV LED

| △5            |                |      |                   |          |
|---------------|----------------|------|-------------------|----------|
| △4            |                |      |                   |          |
| △3            |                |      |                   |          |
| △2            |                |      |                   |          |
| $\triangle 1$ |                |      |                   |          |
| Mark          | Number of mark | Date | Details of change | Drawn by |

CITIZEN ELECTRONICS CO., LTD.