

Multilayer Band Pass Filter

For 5150-5950MHz

DEA165550BT-2230C2-H

1.6x0.8mm [EIA 0603]*

* Dimensions Code JIS[EIA]



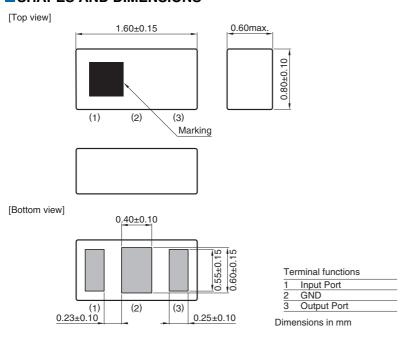
Multilayer Band Pass Filter

For 5150-5950MHz

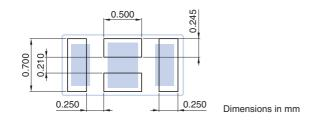
Conformity to RoHS Directive

DEA165550BT-2230C2-H

SHAPES AND DIMENSIONS



■ RECOMMENDED LAND PATTERN



OROHS Directive Compliant Product: See the following for more details related to RoHS Directive compliant products. http://product.tdk.com/en/environment/rohs/

[•] All specifications are subject to change without notice.

[•] Before using these products, be sure to request the delivery specifications.



DEA165550BT-2230C2-H

ELECTRICAL CHARACTERISTICS

Item	Frequenc (MHz)	y Range	Min.	Тур.	Max.
Insertion Loss (dD)	5150 to	5950	_	0.66	0.90
Insertion Loss (dB)	5150 to	5950	_	_	1.00 (-40 to +85°C)
Return Loss (dB)	5150 to	5950	10	26.8	_
	30 to	2700	35	43	_
	3400 to	3800	30	35	_
Attenuation (dB)	6900 to	7200	10	26	
	7200 to	7800	15	35	
	10300 to 1	1700	20	27	
Power Handling (W)			_		1
Characteristic Impedance (Ω)				50 (Nominal)	

[·] Ta: +25±5°C

■TEMPERATURE RANGE

Operating temperature	Storage temperature	
(°C)	(°C)	
-40 to +85	-40 to +85	

■TERMINATION FINISH

Material	
Ag	

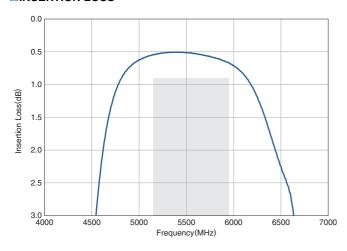
All specifications are subject to change without notice.Before using these products, be sure to request the delivery specifications.



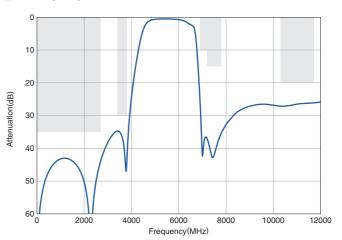
DEA165550BT-2230C2-H

■ FREQUENCY CHARACTERISTICS

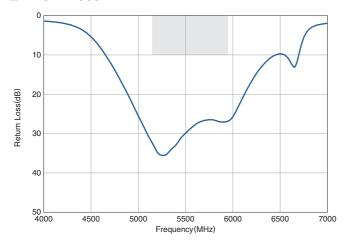
□INSERTION LOSS



ATTENUATION



□RETURN LOSS



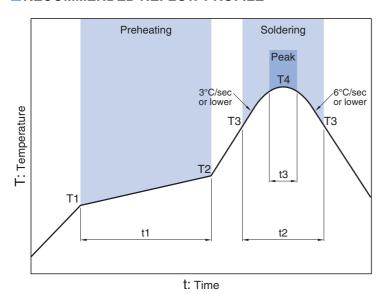
[•] All specifications are subject to change without notice.

[•] Before using these products, be sure to request the delivery specifications.



DEA165550BT-2230C2-H

■ RECOMMENDED REFLOW PROFILE



Preheating			Soldering				
Freneating			Critical zon	Critical zone (T3 to T4)		Peak	
Temp.		Time	Temp.	Time	Temp.	Time	
T1	T2	t1	T3	t2	T4	t3*	
150°C	200°C	60 to 120sec	217°C	60 to 120sec	240 to 260°C	30sec max.	

^{*}t3: Time within 5°C of actual peak temperature

The maximum number of reflow is 3.

All specifications are subject to change without notice.Before using these products, be sure to request the delivery specifications.



REMINDERS FOR USING THESE PRODUCTS

Before using these products, be sure to request the delivery specifications.

SAFETY REMINDERS

Please pay sufficient attention to the warnings for safe designing when using these products.

⚠ REMINDERS

The products listed on this catalog are intended for use in general electronic equipment (AV equipment, telecommunications equipment, home appliances, amusement equipment, computer equipment, personal equipment, office equipment, measurement equipment, industrial robots) under a normal operation and use condition.

The products are not designed or warranted to meet the requirements of the applications listed below, whose performance and/or quality require a more stringent level of safety or reliability, or whose failure, malfunction or trouble could cause serious damage to society, person or property.

Please understand that we are not responsible for any damage or liability caused by use of the products in any of the applications below or for any other use exceeding the range or conditions set forth in this catalog.

- (1) Aerospace/Aviation equipment
- (2) Transportation equipment (cars, electric trains, ships, etc.)
- (3) Medical equipment
- (4) Power-generation control equipment
- (5) Atomic energy-related equipment
- (6) Seabed equipment
- (7) Transportation control equipment

- (8) Public information-processing equipment
- (9) Military equipment
- (10) Electric heating apparatus, burning equipment
- (11) Disaster prevention/crime prevention equipment
- (12) Safety equipment
- (13) Other applications that are not considered general-purpose applications

When using this product in general-purpose applications, you are kindly requested to take into consideration securing protection circuit/ equipment or providing backup circuits, etc., to ensure higher safety.

All specifications are subject to change without notice.

[•] Before using these products, be sure to request the delivery specifications.